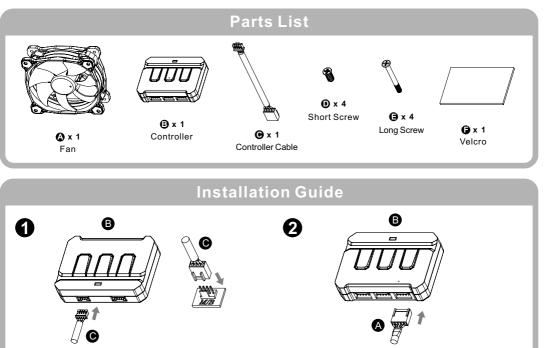
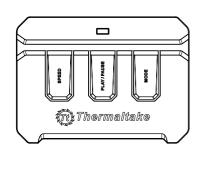
Riing 4 RGB



Connect the 4pin controller cable to mainboard and Controller.

Always insert the 5pin fan cable into the primary connector on the controller (Note: There is a mark printed on the primary connector)

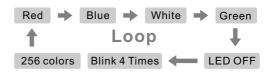
Controller



SPEED : Switch over between 2 fan speed modes LED Indicator shows Blue: Normal mode 800~1500rpm LED Indicator shows Red: Low noise mode 400~1000rpm

PLAY/PAUSE : When you switch to 256 colors mode, click to memorize and lock the color you want, click again to unlock the 256 colors auto rotation

MODE : Switch over between 6 LED modes Red > Blue > White > Green > LED off > 256 colors





© 2015 Thermaltake Technology Co., Ltd. All Rights Reserved. www.thermaltake.com

